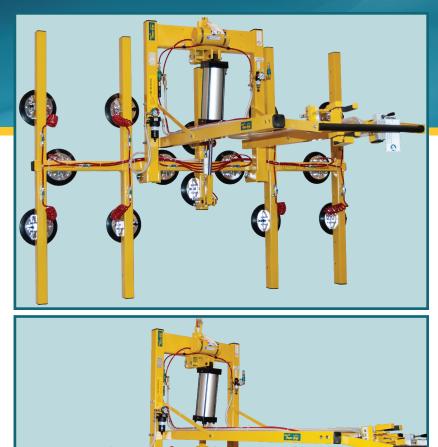


## **POWER TILTER 1500** MODEL: PT1410TAIR

With its 1500-pound load capacity, this 14-pad model from WPG meets the challenges of lifting and positioning large stone slabs and more.



## **Compressed-Air Power**

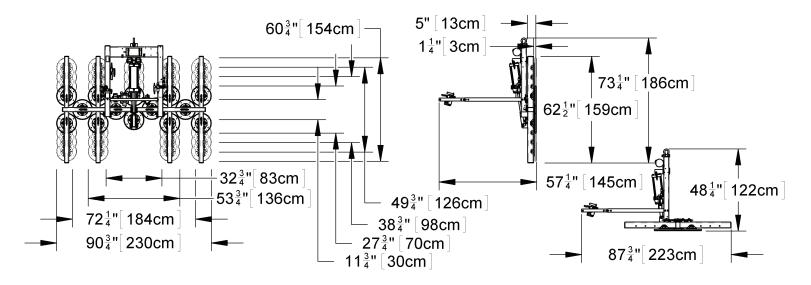
Offers greater resistance to moisture, making it a better choice for handling stone.

## Powered 90° Tilt Capability

Provides operator with more ease in moving material between the rack and the cutting table.

## **Individual Pad Shutoffs**

Allows attachment of loads that have irregular shapes.



Models	PT1410TAIR	
Maximum Load Capacity	1,500 lbs [680 kg]	
Standard Pad Spread	Minimum: 11-3/4" x 32-3/4" [30 cm x 83 cm] Maximum: 60-3/4" x 90-3/4" [154 cm x 230 cm]	
Number/Size of Pads	14 / 10" [25 cm] diameter vacuum pads with replaceable sealing rings	
Load Movement	Power tilt, 90° between upright and flat	
Lifter Weight (for Air-Power System)	545 lbs [248 kg]	
Standard Operating Power	Compressed air, 11 SCFM [311 liters/min] @ 80 psi [552 kPa]	
Apply/Release Times	10 seconds/ 3 seconds (approximately)	
Time for 90° Tilt	8 seconds (approximately)	
Tilt Duty	Continuous	
Alternative Power Systems (see next page)	AC power system (PT1410TAC) DC power system (PT1410TDC)	

#### STANDARD FEATURES

#### **Individual Pad Shutoffs**

Enable lifter to handle various load sizes and shapes by shutting off airflow from specific vacuum pads

#### **Replacable Sealing Rings**

Adhere to textured surfaces and resist abrasion from grit and other particles

#### **Spring-Mounted Vacuum Pads**

Automatically adjust to match the angle of load surfaces, easing attachment

#### Vacuum Gauge

Features green and red zones, to clearly indicate whether vacuum level is sufficient for lifting

#### Vacuum Reserve Tank

Reduces attachment time and extends time for supporting loads during a power outage

#### **Vacuum Line Filters**

Prevent contaminants from damaging the vacuum generating system

#### **Movable Pad Mounts**

Allow vacuum pads to be moved without tools, adapting the lifter to various load sizes

#### **Control Handle Extensions**

Enable the operator to maintain control of the load while remaining safely outside of its tilt path

#### **Two-Action, Blow-Off Release**

Uses two separate motions to avoid accidental release, and reverses airflow to quickly release loads without after-stick

#### AVAILABLE OPTIONS

#### 12-Volt/DC Vacuum Back-Up System (93756BM)

Employs battery-powered auxiliary pump to automatically maintain vacuum during a power outage

#### Vacuum Loss Warning Buzzer (93780AM)

Uses advanced logic circuitry to monitor vacuum level and sound an alarm only when insufficient vacuum could be hazardous

#### **Alternative Pad Frame Dimensions and Configurations**

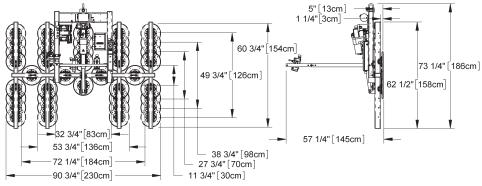
Enable lifter to handle additional load sizes and shapes

#### DESIGN STANDARDS

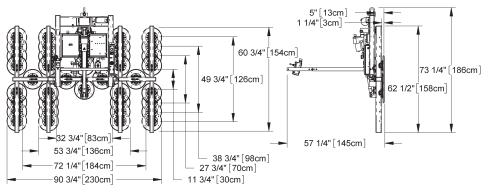
ASME B30.20 (BTH-1 Design Category "B", Service Class "0"): Industry standards established by the American Society of Mechanical Engineers (ASME) and published by the American National Standards Institute (ANSI)

# **ALTERNATIVE POWER SYSTEMS**

AC POWER SYSTEM	
Standard Operating Power	120 volts AC, 50/60 hertz, 12 amps (240 volts AC, 50/60 hertz, 6 amps also available)
Vacuum Pump	Wobble Piston, 5 SCFM [142 liters/min] nominal airflow
Apply/ Release	10 seconds/ 6 seconds (approximately)
Time for 90° Tilt	14 seconds (approximately)
Tilt Duty	40 tilts per hour (at maximum load)
Standard Features	<ul> <li>Green Lift Light: Provides visual assurance to know when vacuum is sufficient for lifting</li> <li>Movable Control Pendant: Enables operator to control lifter functions at a safe distance from loads in motion</li> <li>Twist-Lock Electrical Plug: Provides a secure connection to the AC power source, to prevent accidental disconnection</li> <li>Blow-Off Release: Reverses airflow to quickly separate vacuum pads from loads, without after-stick</li> </ul>
Lifter Weight	610 lbs [277 kg]



DC POWER SYSTEM	
Standard Operating Power	12 volts DC, 33 amps
Vacuum Pump	Diaphragm type, 3 SCFM [85 liters/min] nominal airflow
Apply/ Release	10 seconds/ 6 seconds (approximately)
Time for 90° Tilt	21 seconds (approximately)
Tilt Duty	36 tilts per hour (at maximum load)
Standard Features	<ul> <li>Battery and Charger: Provide independent, rechargeable power source for cord-free lifter operation in any location; on-board charger features status indicator and automatic shut-off</li> <li>Battery Gauge: Shows energy level in real time, to help determine when charging is needed</li> <li>Green Lift Light: Provides visual assurance to know when vacuum is sufficient for lifting</li> <li>Movable Control Pendant: Enables operator to control lifter functions at a safe distance from loads in motion</li> <li>Blow-Off Release: Reverses airflow to quickly separate vacuum pads from loads, without after-stick</li> </ul>
Lifter Weight	635 lbs [289 kg]



Based on product information at time of publication. Environmental conditions can affect product performance and longevity; consult the product instructions on WPG.com or contact a Technical Sales Representative for more information.

